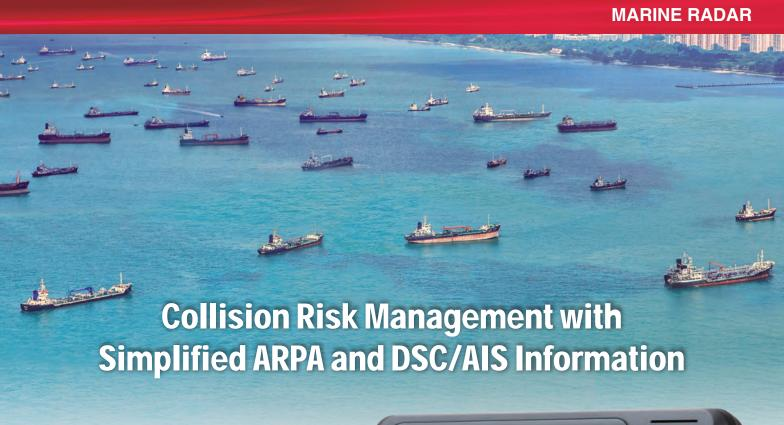


MR-1010RII



- Simplified ARPA Function*
- DSC Information Function*
- AIS Overlay Function*
- 10.4- inch Color TFT Display (480×640 dots)
- Multiple Languages
- Intuitive User Interface
- Optional Video Output Unit
- 36 NM Range Observation with 4 kW Output Radome Scanner
 - * External bearing, speed, position, waypoint, variation, AIS and DSC data is (are) required, when you use these functions.





Simplified ARPA, Wide Viewing Angle Col

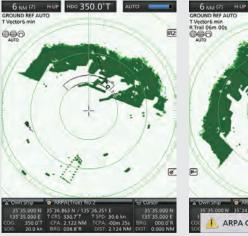
Collision Risk Management Functions



Simplified ARPA (Automatic Radar Plotting Aids)


The simplified ARPA function helps to prevent a collision risk with other vessels or objects. Up to five targets can be automatically tracked on the radar echo, when a target enters within the set watch area, (or up to ten targets can be tracked when manually set). By selecting one of the targets, the target information such as position, course, speed, CPA, TCPA, bearing, and distance is shown on the lower side of the display. When the target enters within the CPA and TCPA limits, an alarm message is displayed with a beep alarm.

* External bearing, speed and position data required





Simplified ARPA



Alarm example



DSC (Digital Selective Calling) Information Function*

When connected to a DSC radio and a DSC call is received, the received message is transferred to the MR-1010RII. Up to 20 DSC messages can be plotted on the radar echo. If a MOB position information is transmitted from a DSC handheld transceiver (including Icom IC-M94D), the MR-1010RII can show the MOB waypoint on the radar echo to assist in search and rescue operation.

* External bearing, position and DSC data required.



(Automatic Identification System) Overlay Function*

When connected to an external AIS device (including Icom IC-M605, M510 AIS and, M506 AIS), up to 100 AIS target icons are overlaid on the radar echo. By selecting an AIS icon, vessel information such as AIS class, MMSI number, vessel name, course, speed, CPA, TCPA,

bearing and distance are shown on the lower side of the display.


* External bearing, position and AIS data required.



Compatible Icom marine DSC radio example, IC-M605

Wide Viewing Angle Color TFT LCD

The wide viewing angle color TFT LCD offers bright, vivid echoes with 16 steps gradient intensity. The screen intensity and screen color (day, night and user settings) can be instantly adjusted with the "BRILL" button. In addition, the auto hide information function enlarges radar echoes to full size.





Night setting

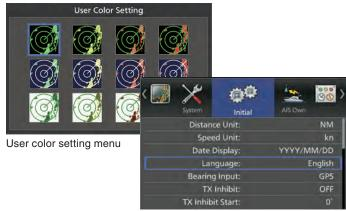
Multi-Lingual Intuitive User Interface



The language setting of the MR-1010RII is selectable from Multiple languages.* The large eight-direction cursor key provides smooth operation even when

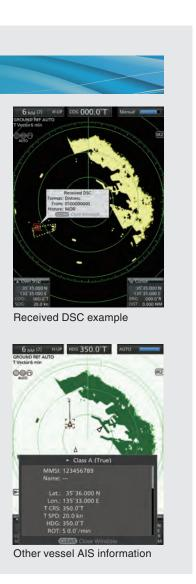
wearing gloves. Various settings can be configured through visually intuitive operation.

* EXP version : English, Indonesian, Korean, Portuguese, Spanish, Thai, and Vietnamese EUR version: Arabic, English, French, Italian, Portuguese, Spanish, and Turkish.



Initial menu

or TFT LCD and Made in Japan Reliability





Optional Video Output Unit*



With an optional video output unit, UX-252, the MR-1010RII can be connected to an external display. Same radar echoes can be observed on the main unit

and external display at the same time.

* Except for the EUR version.



Video output example

TLL (Target Latitude Longitude) Function*



The MR-1010RII can mark points with icons and transfer the position data with NMEA TLL sentences to other NMEA 0183 devices such as an external plotter.

* External bearing and position data required.

True Trail Function*



The true trail function cancels own ship movement and shows true moving objects with trails, while static objects are not trailed.

* External bearing and position data required.

Other features

- 10.2-42 V wide DC input to prevent over voltage damage
- Two user programmable alarm zones
- Waypoint indication*
- Designed, engineered and Made in Japan
- * External bearing, position and waypoint data required.

SPECIFICATIONS

SPECIFICATIONS					
DISPLAY UNIT					
Display type		10.4-inch Color TFT LCD			
Resolution		480 × 640 dots			
Minimum range		25 m; 82 ft (at 1/8 NM range)			
Maximum range		36 NM			
Range scales	NM	1/8, 1/4, 1/2, 3/4, 1, 1.5, 2, 3, 4, 6, 8, 12, 16, 24, 32, 36			
	km	1/4, 1/2, 3/4, 1, 1.5, 2, 3, 4, 6, 8, 12, 16, 24, 32, 36, 48			
Preheat time		90 seconds			
Power supply		10.2–42 V DC			
Power consumption (at zero wind velocity)		55 W (approximately)			
Usable temperature range		-15°C to +55°C; +5°F to +131°F			
Input data format		NMEA 0183, N+1, AUX, IEC61162-2			
Output data format		NMEA 0183			
SCANNER UNIT					
Туре		60 cm; 2 ft radome scanner			
Rotation speed		24, 36 rpm typ.			
Horizontal beamwidth		4° typ.			
Vertical beamwidth		22° typ.			
Sidelobe		-22 dB typ.			
Usable temperature range		-25°C to +70°C; -13°F to +158°F			
Usable humidity range		Less than 95% (at 40°C; +104°F)			
Frequency		9410 MHz ±30 MHz			
Modulation		PON			
Peak output power		4 kW			
Pulse-width/repetition rate		80 ns/2160 Hz, 80 ns/1440 Hz, 250 ns/1440 Hz, 350 ns/1440 Hz, 900 ns/720 Hz			
Modulator		FET switching			
Intermediate frequency		60 MHz (EUR Version), 250 MHz (EXP Version)			
IF bandwidth		10 MHz / 3 MHz (EUR Version), 15 MHz / 3 MHz (EUR Version			
Tuning		Auto/manual selectable			
Supplied system cable		15 m; 49.2 ft; OPC-2341			

All stated specifications are subject to change without notice or obligation.

Applicable IP Rating

Ingress Protection Standard					
Display unit	IPX4 (Water resistance)	Scanner unit	IPX6 (Powerful jet water protection)		

OPTIONS

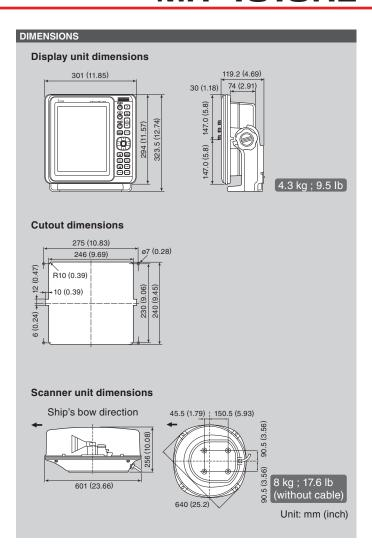


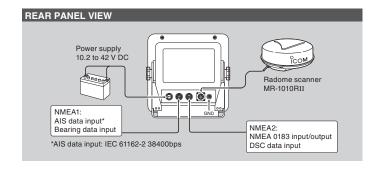




Made in Japan Quality

Icom has its own manufacturing facilities in Japan. All Icom products are tested to pass rigorous in-house tests as well as environmental tests at the Wakayama Icom plant before shipping.





Icom and the Icom logo are registered trademarks of Icom Incorporated (Japan) in Japan, the United States, the United Kingdom, Germany, France, Spain, Russia, Australia, New Zealand and/or other countries.

ICOM Inc. 1-1-32, Kamiminami, Hirano-Ku, Osaka 547-0003, Japan Phone: +81 (06) 6793 5302 Fax: +81 (06) 6793 0013

www.icomjapan.com

Icom America Inc. www.icomamerica.com

Icom Canada

www.icomcanada.com

Icom Brazil

E-mail: sales@icombrazil.com

Icom (Europe) GmbH www.icomeurope.com

Icom Spain S.L. www.icomspain.com

Icom (UK) Ltd. www.icomuk.co.uk

Icom France s.a.s. www.icom-france.com

Icom (Australia) Pty. Ltd. www.icom.net.au

Icom Asia Co., Ltd. www.icomasia.com

Your local distributor/dealer: